

09/03/21

DATE

NF

ΒY

77014

ECO NO.

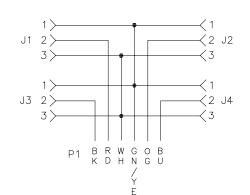
UPDATE DIMENSION & SPECS

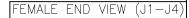
J

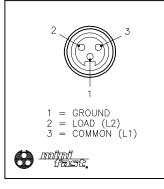
REV

DESCRIPTION

SPECIFICATIONS				
CABLE JACKET MATERIAL/COLOR	PVC/BLACK			
NUMBER OF CONDUCTORS [AWG]	6x18 AWG			
DRAIN/SHIELD	20 AWG DRAIN/ALUMINIZED FOIL SHIELD			
CONDUCTOR INSULATION MATERIAL	PVC			
HOUSING MATERIAL	ALUMINUM ALLOY			
HOUSING FINISH/COLOR	EPOXY/BLACK			
CONTACT CARRIER MATERIAL	TPU			
CONTACT MATERIAL/PLATING	BRASS/GOLD			
RATED VOLTAGE	250 VAC / 300 VDC			
RATED CURRENT	4 A PER PORT, 9.0 A TOTAL			
PROTECTION CLASS	MEETS NEMA 1,3,4,6P,12 AND			
	IEC IP67, IP68,IP69,IP69K			
TEMPERATURE RANGE	-40°C to 90°C (-40°F to 194°F)			







FUNCTION	OUTPUT WIRE COLOR	
COMMON (L1)	WHITE	
GROUND	GREEN/YELLOW	
J1(L2)	RED	
J2(L2)	ORANGE	
J3(L2)	BLACK	
J4(L2)	BLUE	

SOURCE DRAWING - FOR REFERENCE ONLY

RELATED DOCUMENTS 1. 2. 3. 4.	3RD ANGLE PROJECTION	THIS DRAWING IS CONFIDENTIAL AND THE PROPERTY OF TURCK INC. USE OF THIS DOCUMENT WITHOUT WRITTEN PERMISSION IS PROHIBITED.		IRCK 1 (76 (77	CAMPUS DRIVE POLIS, MN 55441 00-544-7769 03) 553-7300 03) 553-0708 fax www.turck.us	
MATERIAL		DRFT RJP	DATE 6/21/95	DESCRIPTION	,	
SEE SPECIFICATIONS	ALL DIMENSIONS DISPLAYED ON THIS	APVD	SCALE 1=1.5	4 RKF 30-*N	1	
DRAWING ARE FOR REFERENCE ONLY		UNIT OF MEASUREMENT		IDENTIFICATION NO.		
FINISH	1			IDENTIFICATION NO.	REV	
SEE SPECIFICATIONS	CONTACT TURCK FOR MORE INFORMATION		Er [INCH]		J	
		DO NOT SCALE	THIS DRAWING	FILE: 777001294	SHEET 1 OF 1	